

Part No. Sea-Doo 89-92 Fits All A7000



Sea-Doo Part No. A7001 92-98 Fits All with Factory T Fitting



Sea-Doo Part No. 96-2010 Rear Drain A7004 Factory Pipe Model & Reverse Gear. 95-97 Single Engine Jet Boats.



Sea-Doo 96-2010 All with Rear A7006 Factory Drain and Reverse Gear



Sea-Doo Part No. 96-2010 Quick Snap A7003 Fits All with Rear Factory Drain Pipe and No Reverse Gear



Part No. Sea-Doo 96-97 All Dual A7005 Jet Boats



Part No. <u>Kawasaki</u> 89-91 Jet Ski, A2520 Ultra 150



<u>Kawasaki</u> Part No. 92-06 Jet Ski A2521 Except ZXI/STX/Ultra 150



Kawasaki Part No. 78-88 400/440/550 A2058 Adapter Only for Replacement



<u>Kawasaki</u> Part No. 95-04 ZXI, STX, A2522 Ultra 130



Kawasaki Part No. 2011-13 Ultra 300 X, A7005 LX. One Plug for Drain Flush another for Intercooler.



Part No.

Kawasaki

03-10 4-Stroke A2628 The Ultra LX & the STX-15F flush fitting is located inside of the hood. A2628 Flush Kit provides a locking quick disconnect valve which can be installed and left on for continued use with the female locking quick disconnect fitting.



Yamaha Part No. 95-10 Factory A8582 Replacement GP760/1100/1200, Jet Boat & 4 Stroke (FX,VX,FZ)



**Yamaha** Part No. 87-98 Long Yamaha A8588 All Non-Factory Installed Flush Kits (Except 760/800/1200)



Yamaha Part No. 87-98 Long Yamaha **A8589** All Non-Factory Installed Flush Kits (Except 760/800/1200) Quick Snap Type



**Yamaha** Part No. Wave Raider A8584

**BODY** 





Polaris	Part No.
90-04	A6000
(Except Direct	Injection)



<b>Polaris</b>	Part No.
01-04	A6001
Direct Injection	



londa	Part No.
08-10 F-15X/15	A5201
GPScape	



Universal	Part No.
A. Male Quick Snap	A2690
Adapter Only for Repl	acement
B. Universal 3/8"	A2505



**Description** 

Single Back Flush Kit

Dual Back Flush Kit

### **ATLANTIS BACK FLUSH KIT**

This product is in popular demand for those who typically run their watercraft in shallow surf and sediment rich waters. Back flushing pushes the sand down

Part No.


A2691

and out through the pump utilizing the flow of water and gravity.



### **SALT AWAY ENGINE FLUSH MIXER**

Description	Part No.
Salt Away Mixer Only	SX-M



### **BLOWSION ENGINE FLUSH KITS**

A must for salt water riders! All metal construction - easy to use - just push into aftermarket water bypass. No tools, clamps or extra hoses necessary. Back flushes entire cooling system instead of forcing salt and sand into cooling jackets. Simple and effective.

Description	Part No.
A. Blowsion Single Flush Kit	06-04-001
B. Blowsion Triple Flush Kit	06-04-002



### **FLUSH KIT ADAPTER**

Flush Kit Adapter for adapting overseas special size hose to connect flush kit. This adapter is a direct to fit to the rear drain line on Sea-Doo and Kawasaki 4 stroke watercraft.

Description	Part No.
Flush Kit Adapter	SC-2905

### **SNAP CONNECT AND FLOW CONTROL**

This flush kit includes adapter SC-2905 listed to the left and also includes a quick disconnect that features a on/off water valve to make flushing the watercraft a simple and easy process.

\*The adapter is a direct to fit to the rear drain line on Sea-Doo and Kawasaki 4 stroke watercraft.



### **GARDEN HOSE ADAPTER & CAP**

Description	Part No.
Plastic Garden Hose Adpt Cap	64-0029

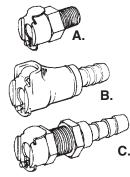


Part No. **Description** 64-0012 Brass Garden Hose Adapter with 3/8 Hose Barb

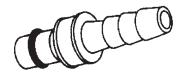
BODY

### **OUICK CONNECT**

The ultimate in waterline connections, the fittings are fool proof. These fittings are safe for high temperatures and high pressure.



Part No.
64-0100
64-0103
64-0106



Description	Part No.
Male (Barbed) Fitting	
3/8" With shut off	64-0107
3/8" Without shut off	64-0109



Description	Part No.
A. 1/2" Female in line	64-0117
B. 1/2" Male in line	64-0115



Brass Fitting	Part No.
A. 1/8" Male NPT Pipe	64-0011
Threaded Junction	
B. 1/8"Male NPT to	64-0013
1/4" Female NPT Adapter	64-0004
C. 9mm Yamaha Flush Adapter	





### **WATER STRAINER**

The Water Strainer is a must to trap all sand, shell, and vegetation particles. No more clogged water lines!! Height=2" (51mm) Footprint= 2-1/2" (64mm) - Round

Description	Part No.
3/4" Water Line Strainer	56-9004
for Sea-Doo 4-Stroke	
1/2" Water Line Strainer	56-9005
3/8" Water Line Strainer	56-9006
#20 Mesh Replacement	20420020
#40 Mesh Replacement	20420040
(#40 Mesh is finer than #20	Mesh)



### **JET WORKS QUICK DISCONNECT WATER** RESTRICTOR

QD-38 comes with 4/3/2mm restrictor inserts used for controlling water flow through exit passes, stinger, head pipes, etc. QD-14 is for use with Mikuni Jets (not included), and allows quick change in small increments of water flow.

Description	Part No.
A. Quick Disconnect Wtr Restrictor 1/4"	QD-14
B. Quick Disconnect Wtr Restrictor 3/8"	QD-38



### **JET WORKS ADJUSTABLE** WATER RESTRICTOR

Allows user to adjust flow on any 3/8" ID waterline. A great product for fine tuning engine/exhaust temperature for maximum power.

Description	Part No.
Adjustable Water Restrictor	JWR-01



### **FACTORY PIPE CHAMBER WATERLINE FILTER**

Description	Part No.
Waterline Inline Filter	COMFTG0036



### RIVA RACING ALUMINUM THRU HULL CONNECTORS

RIVA Racing's aluminum thru hull fittings are anodized to prevent corrosion. Available in 3/8" and 1/2" waterline applications.

Description	Part No.
F. 3/8" Thru Hull Connector	RY1013-TH-3/8
G.1/2" Thru Hull Connector	RY1013-TH-1/2



### GP1300R 1/2" X 1/2" **BULKHEAD FITTINGS**

The R&D Billet Aluminum Fitting allows for easy installation for extra cooling lines through the bulk head.

Description	Dowl No.
Description	Part No.
1/2" x 1/2" Bulkhead Fittii	ngs 660-00012



### **JETWORKS RESTRICTOR**

Includes 3 different sizes of restrictor inserts which allow you to adjust water flow.

Description	Part No.
Jetworks Restrictor	JW-WRK



### HOT PRODUCTS 90 DEGREE BYPASS FITTING

Hose	Color	Part No.
3/8" ID	Silver	56-2010
3/8" ID	Black	56-2012
3/8" ID	Blue	56-2014
3/8" ID	Red	56-2016

Hose	Color	Part No.
1/2" ID	Silver	56-3010
1/2" ID	Black	56-3012
1/2" ID	Blue	56-3014
1/2" ID	Red	56-3016

ID = Inner Diameter

### **HOT PRODUCTS 45 DEGREE BYPASS FITTING**

Hose	Color	Part No.
3/8" ID	Silver	56-2020
3/8" ID	Black	56-2022
3/8" ID	Blue	56-2024
3/8" ID	Red	56-2026

Hose	Color	Part No.
1/2" ID	Silver	56-3020
1/2" ID	Black	56-3022
1/2" ID	Blue	56-3024
1/2" ID	Red	56-3026

ID = Inner Diameter



### STAINLESS STEEL **HOSE CLAMPS**

Hose clamps are sold individually. Discounted pricing available when 10 or more per size.

Description	Part No.
#5 Clamps (for 3/8" waterline)	WF62M05
#6 Clamps (for 1/2" waterline)	WF62606



### **RRP WATER FITTINGS**

These specially developed RRP Water Fittings are manufactured from Black Delron. The fittings are the lightest available, and being made of Delron they will not fuse together like other aluminum fittings available.

Description	Part No.
A. 45° Bypass Fitting 3/8"	PL-3/8-OUT
<b>B.</b> 45° Bypass Fitting 1/2"	PL-1/2-OUT
C. 45° Bilge Fitting 3/4"	PL-45-BILGE

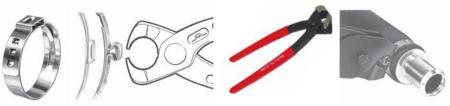


### **WATER LINE HOSE**

Flex-Tech multi purpose hose is more flexible and bendable for those complicated water routing requirements. This waterline is highly recommended for Factory Dry Pipe installations. Waterline is sold per foot.

Description	Part No.
3/8" ID 300psi WP	56-8010

### **Fast. Easy. Strong and Secure Installation**



### SOUEEZE ON STAINLESS STEEL LOW PROFILE CLAMPS

Oetiker Stepless Ear Clamps, due to the reinforcing 'dimple' in the ear, hold against pressure and vibration or hose shrinkage due to temperature changes. A built-in spring action permits the clamp to "breathe" without loosening, the need to retighten is eliminated. Once installed, any tampering is easily visible, making this an excellent clamp for service or security applications.

Description	Clamp Size	Part No.
Pincer Tool		12-0024
Clamp for 1/4" Hose (10 pcs/pk)		59-4014
Clamp for 1/4" Fuel Injection Hose (10 pcs/pk)	9/16	59-4016
Clamp for 3/8" Water Line (10 pcs/pk)	11/16	59-4017
Clamp for 1/2" Water Line (10 pcs/pk)	13/16	59-4018

Clamp Size	Part No.
	59-4014-100
9/16	59-4016-100
11/16	59-4017-100
13/16	59-4018-100
	9/16 11/16



### **WATER LINE HOSE**

Description		Part No.
3/8" ID Blue 300psi V	VP	56-8000
(Eaton Synflex)		
1/2" ID Blue 250psi V	VP	56-8004
(Goodyear Pliovic Pl	us)	
3/8" Clear Vinyl		56-8007
3/8" ID Blue	NEW	56-8012-25
(Venair Technosil) Sil	icone Tu	bing
(Sold in 25' lengths)		

500 foot reel 3/8" blue hose available and 400 foot reel 1/2" blue hose available Call for special pricing on reel purchases. **EXHAUST** 

### **RULE BILGE PUMP**



**Description** 

**A.** 500 GPH

**B.** 800 GPH





Part No.

25D

20R

Part No.

RULE275

RULE276



Description	Hose	Height	e Pa	rt No.
1100 GPH	1-1/8"	4-1/4" (1	108mm)	27D



### **PWC AUTOMATIC 500 GPH PUMP**

Automatically removes water from engine compartment. Cycles every 20 seconds to check for water. Equipped with gasoline resistant strainer base and 72" wire leads.

Description	Height	Part No.
500 GPH	4"(102mm)	25S-6WC



Hose

3/4"

3/4'

Height



S/S DEBRIS STRAINER

D. Stainless Steel Debris Strainer RULE70

C. Blue Plastic Strainer Base

C. Gas Resistant Strainer Base



### **PLASTIC BILGE HOSE**

Description	Length	Part No.	
<b>E.</b> 3/4" Hose	12"	57-4008	
<b>F.</b> 3/4 Hose	12"	57-4008-BLK	
G 1-1/8" Hose	12"	57-4009	



### **ATTWOOD SAHARA AUTOMATIC BILGE PUMP**

#### **ALL-IN-ONE-PUMP**

- Fast, Easy Installation
- High-Efficiency Motor
- Dependable Internal Float Switch (contains no mercury)

Description	Hose	Height	Part No.
500 GPH	3/4"	4" (102mn	n) <b>4505-7</b>
750 GPH	3/4"	4" (102mn	n) <b>4507-7</b>
1100 GPH	1-1/8"	4" (102mr	n) <b>4511-7</b>



**Description** 















### STRAIGHT BILGE FITTING

Aluminum through hull outlet fittings.

Bilg	ge Fitting	Color	Part No.
G.	3/4" Straight	Silver	57-4012
Н.	3/4" Straight	Black	57-4015
Ī.	3/4" Straight	Blue	57-4016
J.	3/4" Straight	Red	57-4017

Bilg	je Fitting	Color	Part No.
K.	1 1/8" Straight	Silver	57-4018
L.	1 1/8" Straight	Black	57-4020
M.	1 1/8" Straight	Blue	57-4027
N.	1 1/8" Straight	Red	57-4028

### **45 DEGREE BILGE FITTING**

Aluminum through hull outlet fittings.

Description	Color	Part No.
O. 3/4"	Silver	57-4021
<b>P.</b> 3/4"	Black	57-4023

Part No.

57-3029


Part No. 57-3023

57-3024

57-3025

## OLS CHEMICAI

# Pamaha A. WaveBlaster/701 Super Jet 95+ BILGE PUMP MOUNTING BRACKETS PAMABA PAMABA





DUAL BILGE PUMP MOUNTING BRACKET



C. 650SX/X2, 550SX, 750SX, SXI

**B.** 440/550

D. 750SS/XI/ST/STS

### SX-R 800 RULE BILGE PUMP MOUNTING BRACKET

The R&D Bilge Pump Mount Bracket bolts securely to the hull developing a secure surface to hold the Bilge pump in place.

Description	Part No.
Kawasaki 800SX-R	06-01-101
Superjet 96+	06-01-153

Kawasaki	Part No.
800SX-R	660-80000



### **SE BILGE PUMP BRACKET**

Polaris	Part No.
E. Polaris -98	SE-044011



### **BILGE ELECTRICAL PARTS KIT**

Kit contains waterproof fuse holder, 6amp fuse, ring terminal shrink tubing.

escription	Part No.
ilge Electrical Parts Kit	57-3030



### JAPANESE OEM STYLE CONNECTOR

Description	Part No.
OEM Style Electric	55-2035
Connector Kit 5pcs/pk	
Dealer Kit 20ncs/nk	55-2037



### ADHESIVE LINED HEAT SHRINK BUTT CONNECTORS

Best used where moisture and corrosion is a problem. After crimping these terminals to wire, heat is applied enabling the adhesive within each shrunk tube terminal to melt and flow evenly to seal the connection against the harshest environment.

Description	Wire Range	Part No.
10pcs/pk Pink	22-18 (0.3-0.8mm)	55-2040
100pcs/pk Pink	22-18 (0.3-0.8mm)	55-2041
10pcs/pk Blue	16-14 (1-2mm)	55-2042
100pcs/pk Blue	16-14 (1-2mm)	55-2043



### MALE/FEMALE TERMINAL KIT

This kit includes 30 of both the male and female terminals and plastic sleeves/covers. The terminals are tin plated to prevent corrosion. The terminal kit is provided in a handy plastic case.

Description	Part No.
Male/Female Terminal Kit	16-601

GASKETS

**ELECTRICAL DRIVE LINE** 

WATERLINE

& CONTROLS

BODY

CHEWICAL SERVICE TOOLS ACCESSORIES

### **WATERPROOF SWITCHES AND BRACKETS**

- Features waterproof on/off switch that is available with machined aluminum clamp-on or switch mounted bracket. Allows totally reliable and easy control of bilge pump operation.
- · Mounting bracket is machined from billet alloy and is anodized black to prevent corrosion. Available for clamp-on bar mounting or bolts to the bottom of the OEM on/off switch assembly.
- All of the switches have a 9 ft. high grade wire lead.



Yamaha	Part No.
All	57-3017



Description	Part No.
Universal Handle Bar Mount	57-3006

UNIVERSAL



Kawasaki	Part No.
All 650's / 750SS-95 / XI-93	57-3015




Kawasaki	Part No.
440 / 550 / 750SX	57-3003
7500VI / 9000V D	



Description	Part No.
Standard Switch with	57-3009
9 feet of wire (No bracket in	cluded)

### **Hot Products PWC Waterproof Switches Imported Exclusively from**





### **UNIVERSAL HANDLEBAR MOUNT SWITCHES**

Mounts to handlebar or mounts to underside of most aftermarket throttle levers. Complete with 9" wire lead.







### **3-POSITION PANEL MOUNT ROTARY SWITCHES**

Connects to two electronic accessories for power control. Allows the operation of one device or accessory to run at a time. Suggested uses: Second Bilge, Ignition, etc. 12Volt/5Amp.



**Left Hand On Position** Use: Blue & Red Wires



**Center Off Position** 



**Right Hand On Position** Use: White & Red Wires

Description	Part No.
Panel Mount Switch	57-3020



### **BLOWSION CAS BILLET ALUMINUM ONE WAY VALVE SCUPPER**

The new CAS flow valve design prevents water getting in during tail stands, wave jumping, or all out buoy shredding. The new billet flange assembly is the premium design setup and allows use of the Blowsion billet exhaust outlet so vain riders can sanitize both sides of the rear of their watercraft. The aluminum, rubber, and injection molded construction of the Blowsion one-way valve assembly along w/ the recessed internal mounting results in a bulletproof set-up. Fits all years Super Jet, Kawasaki 650, 750, 800 SXR and Polaris Octane. Each pre-assembled kit includes explicitly detailed instructions, two Blowsion molded glue able urethane bulkhead and ski flanges for leak less sealing, recessed one-way flow valve, special flex tubing (allows for off center mounting unlike straight PVC tube scupper systems) mounting epoxy and stainless fasteners.

Description	Part No.
Blowsion CAS Aluminum One Way Valve Scupper	06-01-022



### **BLOWSION ONE WAY VALVE**

Unlike scupper valves that mount on the exposed exterior

of your ski, Blowsion one way valve kits install "into" the rear 1/4 of your PWC end caps. This keeps continual water pressure on the inside of the tube, keeping the valve shut when the ski is floating.

Description	Part No.
Pro Finish Kit	06-01-028





### **RICK ROY PRODUCTS SCUPPER VALVE**

Description	Part No.
RRP Scupper Valve	RRP-SCU-V



### **BILGE SPONGE**

This Viscose-Covered sponge will pick up and hold an amazing 32 ounces (512gm) of water without leaking. With grommet and hand cord.

Description	Part No.
Bilge Sponge	57-4070





### **DUCK BILL DRAIN ADAPTER PLUG**

Unscrew stock drain plug and screw our duck bill drain plugs in place. Keep your stock plug if you ever need to change!

Description	Part No.
D. Kawasaki	Z471
E. Yamaha	Z472



### **BILLET OUICK DRAIN FOR KAWASAKI**

Mounts to the transom of your Kawasaki 1200 STX-R or SX-R 800 watercraft with billet aluminum mounting plate.


Kawasaki	Part No.
1200 STX-R, 800 SX-R	57-4065



### **UNIVERSAL BILLET OUICK DRAIN**

Mounts to the transom of any watercraft with billet aluminum mounting plate.

Description	Part No.
Billet Quick Drain Kit	57-4059





### **DUCK BILL DRAIN SYSTEM**

Simple and clean, drains water from hull under acceleration. A. Add to your current drain plug or B. Purchase entire system kit.

Description	Part No.
A. All Sea-Doo (Except XP)	57-4050
All Sit down Yamaha / Kawasaki*	
B. Universal (Complete System)	57-4060
C. Drain Plug Only	A2265
Sea-Doo (95 and newer), Polaris, and Honda	
Duck Bill Flapper only	57-4055



# "THE ORIGINAL" VERSIPLUG DRAIN SYSTEM

**Versiplug** (The original) fits Yamaha, Kawasaki, Sea-Doo, Honda, Polaris and Hydrospace.



Description	Color	Part No.
Versiplug - <i>Yamaha</i>	Silver	PD1200
Versiplug - Yamaha	Black	PD1201



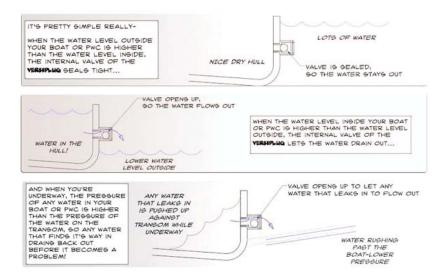
Description	Color	Part No.
Versiplug - <i>Kawasaki</i>	Silver	PD1300
Versiplug - <i>Kawasaki</i>	Black	PD1301



Description	Color	Part No.
Versiplug -	Silver	PD1400
Sea-Doo/Honda/Polaris		
Versiplug -	Black	PD1401
Sea-Doo/Honda/Polaris		



Description	Color	Part No.
Versiplug - <i>Hydrospace</i>	Silver	PD1150
Versiplug - <b>Hvdrospace</b>	Black	PD1151



# "THE ORIGINAL" VERSIPLUG-R DRAIN SYSTEM

**Versiplug-R** - Developed for the serious PWC enthusiast and racers. Higher flowing and lighter weight than the original Versiplug



### "THE ORIGINAL" **VERSIPLUG-MAX!**

### **DRAIN SYSTEM**

**Versiplug Max** - The rugged solution for leaky flap scuppers. Created for freestyle to create a reliable fix to scupper setups that had leaking issues when not moving.



Description	Color	Part No.
Versiplug Max	Black	PD1701